A publication of Baxter Consulting Group www.BaxterConsultingGroup.com/atlasofaging

2017

Brazil

Percent of Population Age 65+, 2017



8.4%

(8.1%)

8.7%

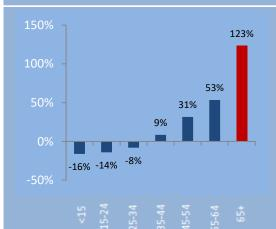
Brazil

South America*

Latin America and the Caribbean World

Based on the percent of its population age 65+ in 2017, Brazil ranks #81 out of 201 nations and territories in the world, and #4 out of 13 in South America.

ources: United Nations Population Division, World Bank, Baxter Consulting Group calculations

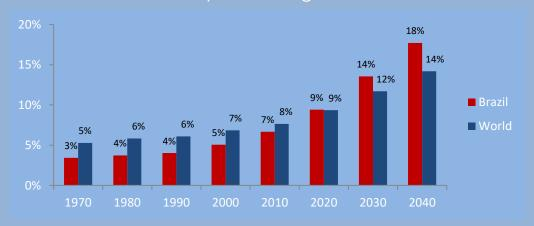


Change in Population by Age: 2015-2035

In Brazil, the age 65+ population will increase 123% between 2015 and 2035 (compared to an 89% increase globally during this period). Meanwhile its total population will increase by just 10%. For comparison, Brazil's age 65+ growth rate ranks #58 out of 201 nations and territories in the world, and #6 out of 13 in South America.

Sources: United Nations Population Division, World Bank, Baxter Consulting Group calculations

Percent of Population Age 65+: 1970-2040



ource: United Nations Population Division, World Bank

© Baxter Consulting Group, 2017. All rights reserved

Page

"Old Age" Dependency Ratio



(13.5)

 $\left(13.1\right)$



Brazil

South America

Latin America and the Caribbean World

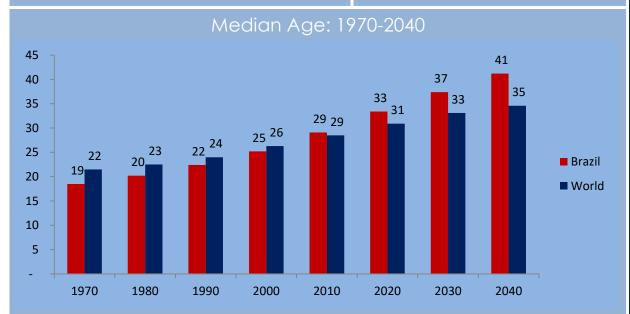
Sources: United Nations Population Division, World Bank, Baxter Consulting Group calculation

What is a dependency ratio?

An "old age" dependency ratio is the number of people age 65+ per 100 "working age" people age 20-64. It is therefore intended to measure burden on the working population to provide pensions and support for retirees.

How does Brazil compare?

The old age dependency ratio in Brazil is 12.9. This means there are 12.9 people age 65+ per 100 people age 20-64. Based on this ratio, Brazil ranks #82 out of 201 nations and territories in the world, and #4 out of 13 in South America, in terms of pressure on working



In 2015, the median age in Brazil was 31.3. The country ranks #77 out of 201 nations and territories in the world, and #3 out of 13 in South America.

Sources: United Nations Population Division, World Bank, Baxter Consulting Group calculations

Life Expectancy (Age)

At Birth

71.8

79.1



o⊓

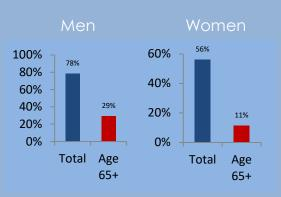
81.6

84

Total life expectancy at birth among all men and women born in Brazil is projected to average 75.4 from 2015-2020, ranking #85 out of 201 nations and territories in the world, and #7 out of 13 in South America.

Sources: United Nations Population Division, World Bank, the CIA World Factbook, Baxter Consulting Group calculations

Labor Force Participation Rate, 2015



The combined labor force participation rate among mer and women age 65+ in Brazil was 19.2% in 2015, ranking #93 out of the 180 nations and territories for which this is measured.

Sources: International Labor Organization, Baxter Consulting Group calculations

Retirement Age, 2014



Age Rank
#46 highest out of
51 OECD members
and partners.

#45 highest out of
51 OECD members
and partners.

Sources: OECD, United Nations Population Division, Baxter Consulting Group calculations

Data Sources: United Nations Population Division, International Labor Organization,
OECD, the World Bank, the CIA World Eactbook, Baxter Consulting Group Calculation

^{*} South America includes: Argentina, Bolivia (Plurinational State of), Brazil, Chile, Colombia, Ecuador, French Guiana, Guyana, Paraguay, Peru, Suriname, Uruguay, Venezuela (Bolivarian Republic of)